

01 October 2024

# **Malaysia Money & Credit**

August M3 and loan growth slowed as domestic demand takes a breather

#### Broad money (M3) growth moderated to a nine-month low in August (4.7% YoY; Jul: 5.3%)

- Weighed by a sharp moderation in foreign currency deposits (8.2%; Jul: 17.2%), hitting a six-month low, bringing its contribution to overall growth down to 0.9 ppts (Jul: 1.8 ppts). This was further dragged by slower growth in demand deposits (6.1%; Jul: 7.8%) with the contribution narrowed slightly to 1.2 ppts (Jul: 1.5 ppts).
- MoM: However, it fell for the third straight month (-0.4%; Jul: -0.1%), subtracting RM9.0b.

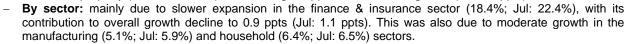
# Slower broad money supply growth due to lower government and private spending

- Net claims on government (13.4%; Jul: 15.5%): moderated to a two-month low due to slower growth in government claims (7.4%; Jul: 9.8%), and a sustained decline in government deposits (-13.5%; Jul: -11.2%).
- Claims in the private sector (4.9%; Jul: 5.1%): slowed to a 10-month low due to slower loans (5.8%; Jul: 6.0%) and securities fell (-0.9%; Jul: -0.8%) for the second straight month, and a 23-month low.

#### Loan growth moderated (6.0% YoY; Jul: 6.4%) amid high base effect, but still within our year-end target range

 By purpose: attributable mainly to slower growth of working capital (5.4%; Jul: 7.1%) following a sharp expansion in the previous month.

Its contribution to overall growth declined to 1.2 ppts (Jul: 1.6 ppts). Nevertheless, growth remained supported by residential property (7.5%; Jul: 7.5%), contributing 2.8 ppts to overall loan growth (Jul: 2.8 ppts).



- MoM: expanded (0.3%; Jul: 0.1%) on a MoM basis, and a two-month high.

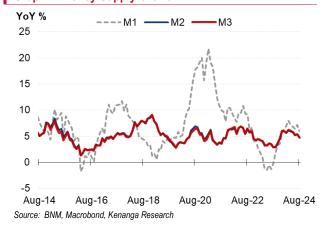
#### Deposit growth slowed sharply (3.8% YoY; Jul: 4.7%) to a three-year low

- Mainly due to a sharp slowdown in foreign deposits (8.0%; Jul: 16.9%) and demand deposits (5.2%; Jul: 7.8%), subsequently brought contribution to overall deposit growth down sharply to 1.8 ppts (Jul: 3.1 ppts).
- MoM: declined (-0.3%; Jul: -0.6%) for the third straight month, and subtracted RM8.7b from a total deposit.

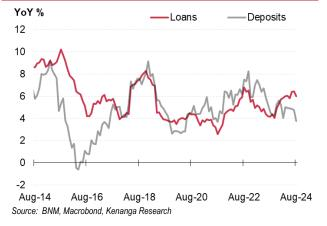
### • 2024 loan growth forecast retained at 5.5% - 6.0% (2023: 5.3%)

- August's loan growth slowdown, while still relatively high, aligns with our expectations due to the high base effect from 2H23. We expect MoM momentum to continue in the coming months, but growth will likely be limited by last year's high base. However, we still expect loan growth to outpace our GDP growth forecast of 5.0% (2023: 3.6%) for this year.
- On the monetary policy front, we continue to believe BNM will keep the overnight policy rate (OPR) at 3.00% at its final MPC meeting for this year in November. This is mainly due to the expected gradual rise in inflation, which is susceptible to any government policy changes on subsidy rationalisation. At the same time, we see a need for BNM to support growth, given concerns over a potential global economic slowdown led by advanced economies.

Graph 2: Money Supply Growth



Graph 3: Loan and Deposit Growth



## Graph 1: Loan Growth by Purpose (ppts)

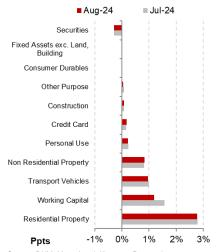


Table 1: Money Supply, Loan and Deposit Growth Trend

		2021	2022	2023	Aug-23	Mar-24	Apr-24	May-24	Jun-24	Jul-24	Aug-24
	% MoM				1.3	0.9	-1.1	-0.5	1.1	-0.8	0.1
M1	Chg (RM b)	54.6	24.7	35.5	7.5	5.5	-6.9	-3.1	6.8	-5.4	8.0
	% YoY	10.4	4.3	5.9	-0.1	8.0	7.1	6.8	6.4	7.2	6.0
	% MoM				0.2	0.5	-0.4	0.2	-0.1	-0.1	-0.3
M2	Chg (RM b)	128.3	92.5	132.7	5.2	12.5	-9.4	5.7	-3.4	-3.4	-7.9
	% YoY	6.3	4.3	5.9	2.9	6.1	5.9	5.8	5.2	5.3	4.7
	% MoM				0.2	0.5	-0.3	0.2	-0.2	-0.1	-0.4
М3	Chg (RM b)	130.8	93.9	136.4	5.6	11.1	-8.5	4.7	-4.0	-3.4	-9.0
	% YoY	6.4	4.3	6.0	2.9	6.2	6.0	5.8	5.2	5.3	4.7
	% MoM				0.7	0.6	0.1	0.3	8.0	0.1	0.3
Loans	Chg (RM b)	84.3	108.9	107.2	14.1	13.3	1.8	5.9	17.4	3.2	6.2
	% YoY	4.6	5.7	5.3	4.2	6.0	6.1	5.8	6.4	6.4	6.0
	% MoM				0.6	0.8	-0.5	0.5	0.0	-0.6	-0.3
Deposit	Chg (RM b)	132.4	132.0	132.1	14.4	20.6	-12.5	11.3	-0.1	-14.2	-8.7
	% YoY	6.3	5.9	5.6	4.6	5.0	5.0	4.9	4.9	4.7	3.8
LCR*	(%)	153.3	151.5	160.9	150.3	150.4	152.3	149.6	155.1	150.8	145.4

Source: Bank Negara Malaysia, Macrobond, Kenanga Research

#### For further information, please contact:

Wan Suhaimie Wan Mohd Saidie Head of Economic Research wansuhaimi@kenanga.com.my Muhammad Saifuddin Sapuan Economist saifuddin.sapuan@kenanga.com.my Afiq Asyraf Syazwan Abd. Rahim Economist afigasyraf@kenanga.com.my Nurul Hanees Hairulkama Economist nurulhanees@kenanga.com.my

This document has been prepared for general circulation based on information obtained from sources believed to be reliable but we do not make any representations as to its accuracy or completeness. Any recommendation contained in this document does not have regard to the specific investment objectives, financial situation and the particular needs of any specific person who may read this document. This document is for the information of addressees only and is not to be taken in substitution for the exercise of judgement by addressees. Kenanga Investment Bank Berhad accepts no liability whatsoever for any direct or consequential loss arising from any use of this document or any solicitations of an offer to buy or sell any securities. Kenanga Investment Bank Berhad and its associates, their directors, and/or employees may have positions in, and may affect transactions in securities mentioned herein from time to time in the open market or otherwise, and may receive brokerage fees or act as principal or agent in dealings with respect to these companies. Kenanga Investment Bank Berhad being a full-service investment bank offers investment banking products and services and acts as issuer and liquidity provider with respect to a security that may also fall under its research coverage.

Published by:

### KENANGA INVESTMENT BANK BERHAD (15678-H)

Level 17, Kenanga Tower, 237, Jalan Tun Razak, 50400 Kuala Lumpur, Malaysia

Telephone: (603) 2172 0880 Website: www.kenanga.com.my E-mail: research@kenanga.com.my



<sup>\*</sup>Liquidity Coverage Ratio (LCR) is based on Basel III requirement and was adopted since June 2015. As of 1 January 2018, the minimum requirement is set at 90%.