#### 10 May 2024

# **Ringgit Weekly Outlook**

Potential for further gains if US inflation data falls below consensus

# **Fundamental Overview**

- Despite not being as strong as expected, the ringgit appreciated against the USD, trading near the 4.74/USD level this week, mainly due to the softer US jobs report last Friday. Initially, the USD index (DXY) fell below the 105.0 mark but quickly rebounded, benefiting from a lower volatility environment and US-Europe monetary policy divergence. Despite the lack of pro-USD catalysts, the Riksbank's rate cut and the BoE's dovish leaning boosted demand for the safehaven, high-yielding greenback. Domestically, the BNM's decision to maintain the policy rate and the solid retail sales reading also helped to prop up the ringgit.
- Emerging evidence of US labour market softness, such as the rise in US weekly jobless claims, has triggered another recalibration in the Fed's rate expectations. Now, two cuts in 2024 are back on the table. This, coupled with stable domestic unemployment rate and expected solid IPI readings today, may support the ringgit to trade around the 4.73/USD level. Focus will shift to key US macro data next week, namely CPI, PPI, and retail sales. Any downside surprise, especially regarding inflation, may convince the market and Fed hawks that the policy rate has been restrictive enough and that a rate cut should be initiated soon. This potential development may help to pull the DXY below the 105.0 mark and benefit the ringgit.

## **Technical Analysis**

- The outlook for the USDMYR pair remains neutral-to-bullish, with the pair expected to trade near its 5-day EMA of 4.741.
- Technically, the pair is projected to fluctuate within the range of (S1)
   4.733 (R1) 4.739 next week. However, if US key data surprises on the upside, it could drive the pair above the (R2) 4.744 level.

## Graph 1: USDMYR Trend

# **Table 1: Currency Outlook**

Long Term*							
	Q1-24	Q2-24F	Q3-24F	Q4-24F	Q1-25F	Q2-25F	Trend
USDMYR	4.725	4.666	4.553	4.416	4.324	4.232	▼
Short Term (Technical)							
	RSI (7)	EMA (5)	R1	R2	S1	S2	Trend
USDMYR	23.211	4.741	4.739	4.744	4.733	4.731	

Signal for USD Trend = ▲ Bullish — Neutral ▼ Bearish

\*F=Forecasts for end of period

Source: Kenanga Research, Bloomberg

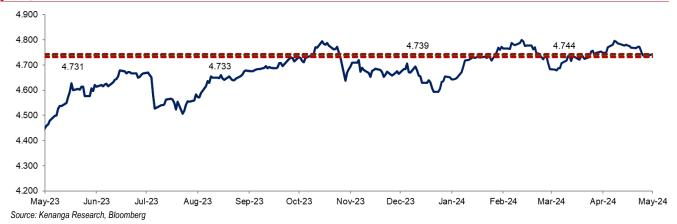
RSI (7): 7-day Relative Strength Index

Measures the speed and magnitude of a security's recent price changes to evaluate overvalued or undervalued conditions. A reading of 80 or above indicates an overbought situation while a reading of 20 or below indicates an oversold condition.

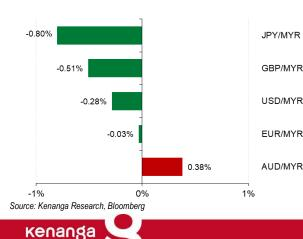
EMA (5): 5-day Exponential Moving Average

EMA gives more weight to the most recent periods, places more emphasis on what has been happening lately. Old data points retain a multiplier even if they are outside of the selected data series length.

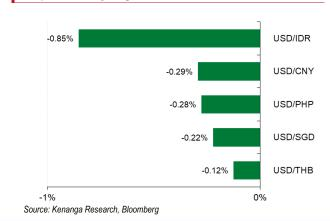
 $EMA = (P \times \alpha) + [Previous EMA \times (1 - \alpha)]$ 







## Graph 3: Weekly Regional Peers' Performance



#### Table 2: Performance of Core Pairs

MYR         MYR         A.006         4.448         4.748         4.755         4.741         2.94%         6.59%         -0.14%         -0.28           AUDMYR         3.142         3.008         3.144         3.105         3.117         -0.78%         3.63%         -0.86%         0.38%           GBPMYR         5.857         5.615         6.021         5.950         5.920         1.07%         5.42%         -1.67%         -0.51           EURMYR         5.073         4.886         5.160         5.089         5.087         0.28%         4.13%         -1.40%         -0.03           JPYMYR         3.251         3.299         3.130         3.065         3.041         -6.47%         -7.84%         -2.84%         -0.80           SGDMYR         3.482         3.354         3.529         3.498         3.495         0.39%         4.21%         -0.94%         -0.80           SGDMYR         3.482         3.3671         36.368         36.965         36.919         8.11%         9.65%         1.52%         -0.12           USDIDR         15470         14742         15848         16185         16047         3.73%         8.85%         1.26%         -0.28							1				
MYR         MYR         4.606         4.448         4.748         4.755         4.741         2.94%         6.59%         -0.14%         -0.28           AUDMYR         3.142         3.008         3.144         3.105         3.117         -0.78%         3.63%         -0.86%         0.38%           GBPMYR         5.857         5.615         6.021         5.950         5.920         1.07%         5.42%         -1.67%         -0.51           EURMYR         5.073         4.886         5.160         5.089         5.087         0.28%         4.13%         -1.40%         -0.03           JPYMYR         3.251         3.299         3.130         3.065         3.041         -6.47%         -7.84%         -2.84%         -0.80           SGDMYR         3.482         3.354         3.529         3.498         3.495         0.39%         4.21%         -0.94%         -0.80           SGDMYR         3.482         3.3671         36.368         36.965         36.919         8.11%         9.65%         1.52%         -0.12           USDIDR         15470         14742         15848         16185         16047         3.73%         8.85%         1.26%         -0.28											
USDMYR         4.606         4.448         4.748         4.755         4.741         2.94%         6.59%         -0.14%         -0.28           AUDMYR         3.142         3.008         3.144         3.105         3.117         -0.78%         3.63%         -0.86%         0.385           GBPMYR         5.857         5.615         6.021         5.950         5.920         1.07%         5.42%         -1.67%         -0.51           EURMYR         5.073         4.886         5.160         5.089         5.087         0.28%         4.13%         -1.40%         -0.03           JPYMYR         3.251         3.299         3.130         3.065         3.041         -6.47%         -7.84%         -2.84%         -0.80           SGDMYR         3.482         3.354         3.529         3.498         3.495         0.39%         4.21%         -0.94%         -0.88           USDIDR         15470         14742         15848         16185         16047         3.73%         8.85%         1.26%         -0.22           USDIDR         15470         14742         15848         16185         16047         3.73%         8.85%         1.26%         -0.29           USDSGD	Currencies	YTD	Last Year	Last Month	Last Week	Yesterday	ytd (%)	yoy (%)	mom (%)	wow (%)	
AUDMYR       3.142       3.008       3.144       3.105       3.117       -0.78%       3.63%       -0.86%       0.385         GBPMYR       5.857       5.615       6.021       5.950       5.920       1.07%       5.42%       -1.67%       -0.51         EURMYR       5.073       4.886       5.160       5.089       5.087       0.28%       4.13%       -1.40%       -0.03         JPYMYR       3.251       3.299       3.130       3.065       3.041       -6.47%       -7.84%       -2.84%       -0.80         SGDMYR       3.482       3.354       3.529       3.498       3.495       0.39%       4.21%       -0.94%       -0.08         USDIDR       15470       14742       15848       16185       16047       3.73%       8.85%       1.26%       -0.85         USDIDR       15470       14742       15848       16185       16047       3.73%       8.85%       1.26%       -0.22         USDIDR       15470       14742       15848       16185       16047       3.73%       8.85%       1.26%       -0.12         USDSGD       1.323       1.326       1.346       1.359       1.356       2.51%       2.99% <t< th=""><th></th><th></th><th></th><th>MYR</th><th></th><th></th><th></th><th></th><th></th><th></th></t<>				MYR							
GBPMYR5.8575.6156.0215.9505.9201.07%5.42%-1.67%-0.51EURMYR5.0734.8865.1605.0895.0870.28%4.13%-1.40%-0.03JPYMYR3.2513.2993.1303.0653.041-6.47%-7.84%-2.84%-0.80SGDMYR3.4823.3543.5293.4983.4950.39%4.21%-0.94%-0.08MSEAN 5 + CN + JPUSDIDR15470147421584816185160473.73%8.85%1.26%-0.12USDIDR15470147421584816185160473.73%8.85%1.26%-0.12USDIDR15470147421584816185160473.73%8.85%1.26%-0.12USDSGD1.3231.3261.3461.3591.3562.51%2.29%0.80%-0.22USDCNY7.1436.9217.2327.2417.2201.07%4.33%-0.17%-0.29USDJPY141.650134.790151.800155.100155.92010.07%15.68%2.71%0.53%EURUSD1.1011.0981.0871.0701.074-2.48%-2.23%-1.23%0.29%GBPUSD1.2701.2621.2691.2511.249-1.64%-1.05%-1.57%-0.20	USDMYR	4.606	4.448	4.748	4.755	4.741	2.94%	6.59%	-0.14%	-0.28%	
EURMYR5.0734.8865.1605.0895.0870.28%4.13%-1.40%-0.03JPYMYR3.2513.2993.1303.0653.041-6.47%-7.84%-2.84%-0.80SGDMYR3.4823.3543.5293.4983.4950.39%4.21%-0.94%-0.08USDIDR15470147421584816185160473.73%8.85%1.26%-0.85USDTHB34.15133.67136.36836.96536.9198.11%9.65%1.52%-0.12USDSGD1.3231.3261.3461.3591.3562.51%2.29%0.80%-0.28USDCNY7.1436.9217.2327.2417.2201.07%4.33%-0.17%-0.29USDJPY141.650134.790151.800155.100155.92010.07%15.68%2.71%0.53%EURUSD1.1011.0981.0871.0701.074-2.48%-2.23%-1.23%0.29%GBPUSD1.2701.2621.2691.2511.249-1.64%-1.05%-1.57%-0.20	AUDMYR	3.142	3.008	3.144	3.105	3.117	-0.78%	3.63%	-0.86%	0.38%	
JPYMYR3.2513.2993.1303.0653.041-6.47%-7.84%-2.84%-0.80SGDMYR3.4823.3543.5293.4983.4950.39%4.21%-0.94%-0.80NEAN 5 + CN + JPUSDIDR15470147421584816185160473.73%8.85%1.26%-0.85USDITHB34.15133.67136.36836.96536.9198.11%9.65%1.52%-0.12USDSGD1.3231.3261.3461.3591.3562.51%2.29%0.80%-0.22USDPHP55.66555.76256.4357.53857.3793.08%2.90%1.68%-0.28USDLYY7.1436.9217.2327.2417.2201.07%4.33%-0.17%-0.29USDJPY141.650134.790151.800155.100155.92010.07%15.68%2.71%0.53%EURUSD1.1011.0981.0871.0701.074-2.48%-2.23%-1.23%0.29%GBPUSD1.2701.2621.2691.2511.249-1.64%-1.05%-1.57%-0.20	GBPMYR	5.857	5.615	6.021	5.950	5.920	1.07%	5.42%	-1.67%	-0.51%	
SGDMYR         3.482         3.354         3.529         3.498         3.495         0.39%         4.21%         -0.94%         -0.08           USDIDR         15470         14742         15848         16185         16047         3.73%         8.85%         1.26%         -0.94%         -0.08           USDIDR         15470         14742         15848         16185         16047         3.73%         8.85%         1.26%         -0.92%         -0.12           USDIDR         34.151         33.671         36.368         36.965         36.919         8.11%         9.65%         1.52%         -0.12           USDSGD         1.323         1.326         1.346         1.359         1.356         2.51%         2.29%         0.80%         -0.28           USDCNY         7.143         6.921         7.232         7.241         7.220         1.07%         4.33%         -0.17%         -0.29           USDJPY         141.650         134.790         151.800         155.100         155.920         10.07%         15.68%         2.71%         0.53%           EURUSD         1.101         1.098         1.087         1.070         1.074         -2.48%         -2.23%         -1.23%	EURMYR	5.073	4.886	5.160	5.089	5.087	0.28%	4.13%	-1.40%	-0.03%	
ASEAN 5 + CN + JP           USDIDR         15470         14742         15848         16185         16047         3.73%         8.85%         1.26%         -0.85           USDTHB         34.151         33.671         36.368         36.965         36.919         8.11%         9.65%         1.52%         -0.12           USDSGD         1.323         1.326         1.346         1.359         1.356         2.51%         2.29%         0.80%         -0.22           USDPHP         55.665         55.762         56.43         57.538         57.379         3.08%         2.90%         1.68%         -0.28           USDCNY         7.143         6.921         7.232         7.241         7.220         1.07%         4.33%         -0.17%         -0.29           USDJPY         141.650         134.790         151.800         155.100         155.920         10.07%         15.68%         2.71%         0.53%           USD           USD           USD         1.011         1.098         1.087         1.070         15.64%         -2.23%         -1.23%         0.29%           GBPUSD <th co<="" td=""><td>JPYMYR</td><td>3.251</td><td>3.299</td><td>3.130</td><td>3.065</td><td>3.041</td><td>-6.47%</td><td>-7.84%</td><td>-2.84%</td><td>-0.80%</td></th>	<td>JPYMYR</td> <td>3.251</td> <td>3.299</td> <td>3.130</td> <td>3.065</td> <td>3.041</td> <td>-6.47%</td> <td>-7.84%</td> <td>-2.84%</td> <td>-0.80%</td>	JPYMYR	3.251	3.299	3.130	3.065	3.041	-6.47%	-7.84%	-2.84%	-0.80%
USDIDR         15470         14742         15848         16185         16047         3.73%         8.85%         1.26%         -0.85           USDTHB         34.151         33.671         36.368         36.965         36.919         8.11%         9.65%         1.52%         -0.12           USDSGD         1.323         1.326         1.346         1.359         1.356         2.51%         2.29%         0.80%         -0.22           USDPHP         55.665         55.762         56.43         57.538         57.379         3.08%         2.90%         1.68%         -0.28           USDCNY         7.143         6.921         7.232         7.241         7.220         1.07%         4.33%         -0.17%         -0.29           USDJPY         141.650         134.790         151.800         155.100         155.920         10.07%         15.68%         2.71%         0.53%           USD           USD           USD         1.011         1.098         1.087         1.070         10.7%         4.23%         -2.23%         -1.23%         0.29%           GBPUSD         1.270         1.262         1.269         1.251         1.249         <	SGDMYR	3.482	3.354	3.529	3.498	3.495	0.39%	4.21%	-0.94%	-0.08%	
USDTHB         34.151         33.671         36.368         36.965         36.919         8.11%         9.65%         1.52%         -0.12           USDSGD         1.323         1.326         1.346         1.359         1.356         2.51%         2.29%         0.80%         -0.22           USDPHP         55.665         55.762         56.43         57.538         57.379         3.08%         2.90%         1.68%         -0.28           USDCNY         7.143         6.921         7.232         7.241         7.220         1.07%         4.33%         -0.17%         -0.29           USDJPY         141.650         134.790         151.800         155.100         155.920         10.07%         15.68%         2.71%         0.53%           EURUSD         1.101         1.098         1.087         1.070         1.074         -2.48%         -2.23%         -1.23%         0.29%           GBPUSD         1.270         1.262         1.269         1.251         1.249         -1.64%         -1.05%         -1.57%         -0.20			ASEAN	5 + CN + JP							
USDSGD1.3231.3261.3461.3591.3562.51%2.29%0.80%-0.22USDPHP55.66555.76256.4357.53857.3793.08%2.90%1.68%-0.28USDCNY7.1436.9217.2327.2417.2201.07%4.33%-0.17%-0.29USDJPY141.650134.790151.800155.100155.92010.07%15.68%2.71%0.53%EURUSD1.1011.0981.0871.0701.074-2.48%-2.23%-1.23%0.29%GBPUSD1.2701.2621.2691.2511.249-1.64%-1.05%-1.57%-0.29%	USDIDR	15470	14742	15848	16185	16047	3.73%	8.85%	1.26%	-0.85%	
USDPHP         55.665         55.762         56.43         57.538         57.379         3.08%         2.90%         1.68%         -0.28           USDCNY         7.143         6.921         7.232         7.241         7.220         1.07%         4.33%         -0.17%         -0.29           USDJPY         141.650         134.790         151.800         155.100         155.920         10.07%         15.68%         2.71%         0.53%           EURUSD         1.101         1.098         1.087         1.070         1.074         -2.48%         -2.23%         -1.23%         0.29%           GBPUSD         1.270         1.262         1.269         1.251         1.249         -1.64%         -1.05%         -1.57%         -0.29%	USDTHB	34.151	33.671	36.368	36.965	36.919	8.11%	9.65%	1.52%	-0.12%	
USDCNY         7.143         6.921         7.232         7.241         7.220         1.07%         4.33%         -0.17%         -0.29           USDJPY         141.650         134.790         151.800         155.100         155.920         10.07%         15.68%         2.71%         0.53%           USDJPY         141.650         134.790         151.800         155.100         155.920         10.07%         15.68%         2.71%         0.53%           USD         USD           USD         1.011         1.098         1.087         1.070         1.074         -2.48%         -2.23%         -1.23%         0.29%           GBPUSD         1.270         1.262         1.269         1.251         1.249         -1.64%         -1.05%         -1.57%         -0.29	USDSGD	1.323	1.326	1.346	1.359	1.356	2.51%	2.29%	0.80%	-0.22%	
USDJPY         141.650         134.790         151.800         155.100         155.920         10.07%         15.68%         2.71%         0.53%           EURUSD         1.101         1.098         1.087         1.070         1.074         -2.48%         -2.23%         -1.23%         0.29%           GBPUSD         1.270         1.262         1.269         1.251         1.249         -1.64%         -1.05%         -1.57%         -0.20%	USDPHP	55.665	55.762	56.43	57.538	57.379	3.08%	2.90%	1.68%	-0.28%	
USD         EURUSD         1.101         1.098         1.087         1.070         1.074         -2.48%         -2.23%         -1.23%         0.299           GBPUSD         1.270         1.262         1.269         1.251         1.249         -1.64%         -1.05%         -1.57%         -0.20	USDCNY	7.143	6.921	7.232	7.241	7.220	1.07%	4.33%	-0.17%	-0.29%	
EURUSD1.1011.0981.0871.0701.074-2.48%-2.23%-1.23%0.299GBPUSD1.2701.2621.2691.2511.249-1.64%-1.05%-1.57%-0.20	USDJPY	141.650	134.790	151.800	155.100	155.920	10.07%	15.68%	2.71%	0.53%	
GBPUSD 1.270 1.262 1.269 1.251 1.249 -1.64% -1.05% -1.57% -0.20				USD							
	EURUSD	1.101	1.098	1.087	1.070	1.074	-2.48%	-2.23%	-1.23%	0.29%	
AUDUSD 0.682 0.676 0.662 0.652 0.658 -3.54% -2.78% -0.71% 0.80%	GBPUSD	1.270	1.262	1.269	1.251	1.249	-1.64%	-1.05%	-1.57%	-0.20%	
	AUDUSD	0.682	0.676	0.662	0.652	0.658	-3.54%	-2.78%	-0.71%	0.80%	

Source: Kenanga Research, Bloomberg

#### Table 3: Upcoming Major Data Release And Policy Announcement for the Week

Date	Country	Indicator	Previous	Consensus/Forecast
14/05/2024	US	PPI (APR)	0.2% MoM	0.3% MoM
15/05/2024	US	Core Inflation Rate (APR)	0.4% MoM	0.3% MoM
15/05/2024	US	Retail Sales (APR)	0.7% MoM	0.4% MoM
16/05/2024	US	Building Permits Preliminary (APR)	1.467m	1.488m
16/05/2024	US	Industrial Production (APR)	0.4% MoM	0.2% MoM
17/05/2024	CN	Industrial Production (APR)	4.5% YoY	5.5% YoY
17/05/2024	CN	Retail Sales (APR)	3.1% YoY	3.9% YoY
17/05/2024	MY	GDP Growth Rate (Q1)	3.0% YoY	3.9% YoY

Source: Kenanga Research, Trading Economics, Bloomberg

#### For further information, please contact:

Wan Suhaimie Wan Mohd Saidie	Muhammad Saifuddin Sapuan	Afiq Asyraf Syazwan Abd. Rahim	Nurul Hanees Hairulkama
Head of Economic Research	Economist	Economist	Economist
wansuhaimi@kenanga.com.my	saifuddin.sapuan@kenanga.com.my	afiqasyraf@kenanga.com.my	

This document has been prepared for general circulation based on information obtained from sources believed to be reliable, but we do not make any representations as to its accuracy or completeness. Any recommendation contained in this document does not have regard to the specific investment objectives, financial situation and the particular needs of any specific person who may read this document. This document is for the information of addressees only and is not to be taken in substitution for the exercise of judgement by addressees. Kenanga Investment Bank Berhad accepts no liability whatsoever for any direct or consequential loss arising from any use of this document or any solicitations of an offer to buy or sell any securities. Kenanga Investment Bank Berhad and its associates, their directors, and/or employees may have positions in, and may affect transactions in securities mentioned herein from time to time in the open market or otherwise, and may receive brokerage fees or act as principal or agent in dealings with respect to these companies. Kenanga Investment Bank Berhad being a full-service investment banking products and services and acts as issuer and liquidity provider with respect to a security that may also fall under its research coverage.

Published by:

#### **KENANGA INVESTMENT BANK BERHAD (15678-H)**

Level 17, Kenanga Tower, 237, Jalan Tun Razak, 50400 Kuala Lumpur, Malaysia

Telephone: (603) 2172 0880 Website: www.kenanga.com.my E-mail: research@kenanga.com.my

