09 June 2023

Ringgit Weekly Outlook

Any signs of the Fed changing course may shift bearish narrative

Fundamental Overview

- Despite the US debt ceiling deal and a below-consensus US ISM Services PMI print, the ringgit experienced continued depreciation against the USD, mainly due to the current market sentiment of caution and risk avoidance in anticipation of the upcoming US Fed meeting. Although the USD index weakened below the 103.5 level, the ringgit did not benefit from this due to the weakening of the yuan, which was driven by China's weaker-than-expected exports reading of -7.5% YoY in May (April: 8.5%; consensus: -0.4%).
- The ringgit may continue to face depreciatory pressure as investors are likely to adopt a wait-and-see approach leading up to the release of US CPI data and the US FOMC meeting next week. If the US core inflation reading turns out to be lower than the consensus forecast of 0.4% MoM, it may prompt a reassessment of market expectations regarding the direction of the Fed's monetary policy, potentially shifting from a hawkish to a dovish position, which would favour the local note. Additionally, the ringgit will also be influenced by China and US retail sales reading for May.

Technical Analysis

- The USDMYR pair's outlook is neutral for next week, with the pair expected to trade near its 5-day EMA of 4.605 as the pair's RSI is in the middle of the range (See ST Technical table).
- Technical-wise, the pair may move towards (S1) 4.581 and test (S2) 4.557, which indicates an upside pattern for the local note. Conversely, if the Fed remains relatively hawkish, the pair may test (R1) 4.626 and attempt to move higher to test (R2) 4.646.

Graph 1: USDMYR Trend

kenanga

Table 1: Currency Outlook

Q1-23 Q2-23F Q3-23F Q4-23F Q1-24F Q2-24F	Trand				Long Term*							
	Trena	Q2-24F	Q1-24F	Q4-23F	Q3-23F	Q2-23F	Q1-23					
USDMYR 4.415 4.527 4.267 4.107 4.046 4.022		4.022	4.046	4.107	4.267	4.527	4.415	USDMYR				

Short Term (Technical)							
	RSI (7)	EMA (5)	R1	R2	S1	S2	Trend
USDMYR	57.825	4.605	4.626	4.646	4.581	4.557	-

Signal for USD Trend = ▲ Bullish — Neutral ▼ Bearish

*F=Forecasts for end of period

Source: Kenanga Research, Bloomberg

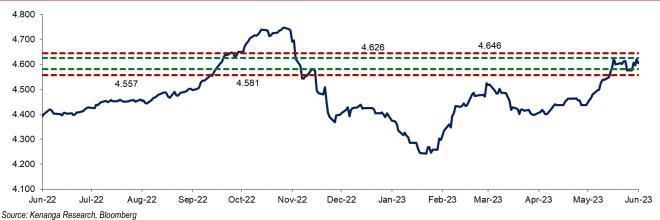
RSI (7): 7-day Relative Strength Index

Measures the speed and magnitude of a security's recent price changes to evaluate overvalued or undervalued conditions. A reading of 80 or above indicates an overbought situation while a reading of 20 or below indicates an oversold condition.

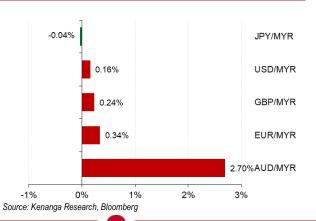
EMA (5): 5-day Exponential Moving Average

EMA gives more weight to the most recent periods, places more emphasis on what has been happening lately. Old data points retain a multiplier even if they are outside of the selected data series length.

 $EMA = (P \times \alpha) + [Previous EMA \times (1 - \alpha)]$







Graph 3: Weekly Regional Peers' Performance

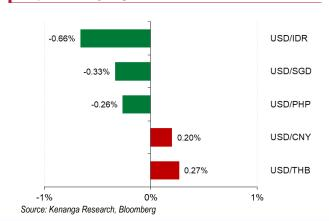


Table 2: Performance of Core Pairs

						1			
	03/01/23	08/06/22	08/05/23	01/06/23	08/06/23				
Currencies	YTD	Last Year	Last Month	Last Week	Yesterday	ytd (%)	yoy (%)	mom (%)	wow (%)
			MYR						
USDMYR	4.409	4.395	4.437	4.614	4.621	4.82%	5.15%	4.15%	0.16%
AUDMYR	2.962	3.157	3.012	3.006	3.087	4.22%	-2.22%	2.51%	2.70%
GBPMYR	5.255	5.501	5.610	5.744	5.757	9.56%	4.65%	2.63%	0.24%
EURMYR	4.649	4.704	4.897	4.941	4.958	6.63%	5.39%	1.24%	0.34%
JPYMYR	3.373	3.279	3.286	3.307	3.306	-2.00%	0.80%	0.59%	-0.04%
SGDMYR	3.280	3.192	3.350	3.412	3.431	4.59%	7.47%	2.42%	0.55%
		ASEAN	5 + CN + JP						
USDIDR	15601	14492	14711	14994	14895	-4.53%	2.78%	1.25%	-0.66%
USDTHB	34.444	34.537	33.835	34.742	34.835	1.14%	0.86%	2.96%	0.27%
USDSGD	1.346	1.376	1.324	1.352	1.347	0.06%	-2.09%	1.72%	-0.33%
USDPHP	55.799	52.921	55.27	56.28	56.132	0.60%	6.07%	1.56%	-0.26%
USDCNY	6.915	6.684	6.914	7.098	7.112	2.85%	6.40%	2.86%	0.20%
USDJPY	130.690	134.000	135.030	139.540	139.790	6.96%	4.32%	3.53%	0.18%
			USD						
EURUSD	1.053	1.072	1.105	1.071	1.073	1.89%	0.09%	-2.88%	0.20%
GBPUSD	1.191	1.254	1.266	1.246	1.247	4.67%	-0.57%	-1.57%	0.01%
AUDUSD	0.670	0.719	0.679	0.652	0.668	-0.36%	-7.11%	-1.68%	2.44%

Source: Kenanga Research, Bloomberg

Table 3: Upcoming Major Data Release And Policy Announcement for the Week

Date	Country	Indicator	Previous	Consensus/Forecast
12/6/2023	MY	Retail Sales (APR)	17.7% YoY	N/A
13/6/2023	US	Core Inflation Rate (MAY)	0.4% MoM	0.4% MoM
14/6/2023	US	PPI (MAY)	0.2% MoM	-0.1% MoM
15/6/2023	US	Fed Interest Rate Decision	5.25%	5.25% (status quo)
15/6/2023	CN	Retail Sales (MAY)	18.4% YoY	13.9% YoY
15/6/2023	EA	ECB Interest Rate Decision	3.75%	4.00% (25 bps hike)
15/6/2023	US	Retail Sales (MAY)	0.4% MoM	0.0% MoM
16/6/2023	US	Michigan Consumer Sentiment Preliminary (JUN)	59.2	60.0

Source: Kenanga Research, Trading Economics, Bloomberg

For further information, please contact:

Wan Suhaimie Wan Mohd Saidie	Muhammad Saifuddin Sapuan	Afiq Asyraf Syazwan Abd. Rahim	Zalman Basree
Head of Economic Research	Economist	Economist	Economist
wansuhaimi@kenanga.com.my	saifuddin.sapuan@kenanga.com.my	afiqasyraf@kenanga.com.my	zalman@kenanga.com.my

This document has been prepared for general circulation based on information obtained from sources believed to be reliable, but we do not make any representations as to its accuracy or completeness. Any recommendation contained in this document does not have regard to the specific investment objectives, financial situation and the particular needs of any specific person who may read this document. This document is for the information of addressees only and is not to be taken in substitution for the exercise of judgement by addressees. Kenanga Investment Bank Berhad accepts no liability whatsoever for any direct or consequential loss arising from any use of this document or any solicitations of an offer to buy or sell any securities. Kenanga Investment Bank Berhad and its associates, their directors, and/or employees may have positions in, and may affect transactions in securities mentioned herein from time to time in the open market or otherwise, and may receive brokerage fees or act as principal or agent in dealings with respect to these companies. Kenanga Investment Bank Berhad being a full-service investment banking products and services and acts as issuer and liquidity provider with respect to a security that may also fall under its research coverage.

Published by:

KENANGA INVESTMENT BANK BERHAD (15678-H)

Level 17, Kenanga Tower, 237, Jalan Tun Razak, 50400 Kuala Lumpur, Malaysia

Telephone: (603) 2172 0880 Website: www.kenanga.com.my E-mail: research@kenanga.com.my

